

## **Market Operator's Performance Report**

October 2019

Contents

| С  | Contents2                                    |   |  |  |  |  |
|----|--|---|--|--|--|--|
| E> | ecutiv                                       | e Summary4  |  |  |  |  |
| 1  | 1 Joining and Terminating Parties and Units5 |   |  |  |  |  |
|    | 1.1  | Balancing Market5   |  |  |  |  |
|    | 1.1  | Termination of Participants6  |  |  |  |  |
|    | 1.2  | Suspension of Participants6   |  |  |  |  |
| 2  | Tra  | ding and Settlement Code Breaches7  |  |  |  |  |
| 3  | Bal  | ancing Market Settlements8  |  |  |  |  |
|    | 3.1  | Indicative and Initial Settlement Runs8                                       |  |  |  |  |
|    | 3.2  | Settlement Documents9   |  |  |  |  |
|    | 3.3  | M+4 and M+13 Resettlement10   |  |  |  |  |
| 4  | Fin  | ancial Statistics11   |  |  |  |  |
|    | 4.1  | Cash Flow positions for Balancing Market, Capacity Market and Market Operator |  |  |  |  |
|    | Charg  | jes11   |  |  |  |  |
|    | 4.2  | Financial Changes between Initial Settlement and Subsequent Reruns12          |  |  |  |  |
| 5  | Qu   | ery Management14  |  |  |  |  |
|    | 5.1  | General Queries14   |  |  |  |  |
|    | 5.2  | Settlement Queries14  |  |  |  |  |
|    | 5.3  | Disputes15  |  |  |  |  |
| 6  | Im   | palance Price16   |  |  |  |  |
|    | 6.1  | Imbalance Price16   |  |  |  |  |
|    | 6.2  | Exchange Rate   |  |  |  |  |
|    | 6.3  | Imbalance Price Generation and Backup Price18                                 |  |  |  |  |
| 7  | Мо   | difications19   |  |  |  |  |
|    | 7.1  | Balancing Market – Trading & Settlement Code Modification Management19        |  |  |  |  |
|    | 7.2  | 2019 - Modifications Chair and Vice Chair Elections19                         |  |  |  |  |
|    | 7.3  | Balancing Market - Modifications Process Development                          |  |  |  |  |
| 8  | Cer  | ntral Systems21   |  |  |  |  |
|    | 8.1  | System Releases21   |  |  |  |  |
|    | 8.2  | System Availability21   |  |  |  |  |
|    | 8.3  | Known Issues Report21   |  |  |  |  |

| 8.4      | Limited Communication Failure (LCF), General Communication Failure (GCF) and |    |
|----------|--|----|
| Genera   | al System Failure (GSF)  | 21 |
| Appendix | A: Trading and Settlement Code Breaches                                      | 22 |
| Appendix | B: Historical Settlement Information   | 24 |
| Appendix | C: Settlement Publication Timings  | 26 |
| Appendix | D: List of Queries by Type   | 28 |

#### **Executive Summary**

On 1 October 2018 the Integrated Single Electricity Market (I-SEM) went live and is now the enduring operational electricity market in Ireland and Northern Ireland.

This Single Electricity Market Operator's (SEMO) performance report covers the month of operation of October 2019 and is published in accordance with section B16.2 of the Trading and Settlement Code and the SEM Committee decision paper issued for the Legacy SEM market.

During the month of October 2019:

- There were 35 late publications of Indicative and Initial Settlement runs as per the Trading and Settlement Code timelines;
  - Key determinants of the delays were issues relating to the Instruction profiler following a system release and issues relating to the clock change
- 3 out of 4 Settlement Documents issued on time
- There were 5 defaults by Participants
- There were 14 new units registered in the market, and 2 new parties joined the market.
- There was 1 Credit default by Participants during October 2019 as per the Trading and Settlement code timelines;
- 172 general queries were received and 122 general queries were resolved, with 50 in progress.

This is the first Monthly performance report of the Market since I-SEM Go Live. SEMO welcomes all comments on the contents of this report. Comments should be sent preferably in email format to <u>info@sem-o.com</u>. The intention is for SEMO and the Regulatory Authorities to consult on the framework for reporting based on comments and feedback received and to implement any revisions where necessary.

### 1 Joining and Terminating Parties and Units

#### 1.1 Balancing Market

The below Parties joined the Market between 01 October and 31 October 2019:

| Party Name         | Party ID  | Participant ID | Unit ID   |
|--------------------|-----------|----------------|-----------|
| Fallback Limited   | PY_034075 | PT_402564      | GU_403810 |
| Glow Power Limited | PY_034073 | PT_402562      | SU_400339 |

Table 1 - Parties who joined the market in October 2019

The below units went effective in the Market between 01 October and 31 October 2019:

| Party Name                                | Party ID  | Participant<br>ID | Unit ID   |
|---|-----------|-------------------|-----------|
| Glow Power Limited                        | PY_034073 | PT_402562         | SU_400339 |
| ESB                                       | PY_000030 | PT_400030         | GU_403790 |
| Fallback Limited                          | PY_034075 | PT_402564         | GU_403810 |
| Fallback Limited                          | PY_034075 | PT_402564         | SU_400342 |
| Electroroute Energy Supply Limited        | PY_000171 | PT_400200         | GU_403880 |
| Gweedore Wind Farm Limited                | PY_000021 | PT_400021         | GU_403840 |
| SSE Airtricity Limited                    | PY_000021 | PT_400021         | AU_400119 |
| SSE Airtricity Energy Supply (NI) Limited | PY_000022 | PT_500021         | AU_500113 |
| ESB                                       | PY_000030 | PT_500024         | GU_503400 |
| Axpo UK Limited                           | PY_034070 | PT_402560         | GU_403830 |
| Electroroute Energy Supply Limited        | PY_000171 | PT_400200         | GU_403920 |
| BRI Green Energy Limited                  | PY_000068 | PT_400062         | GU_403940 |
| BRI Green Energy Limited                  | PY_000068 | PT_400062         | GU_403930 |
| Cloghaneleskirt Energy Supply Limited     | PY_000195 | PT_402542         | SU_400346 |

Table 2 – Registrations October 2019

The below unit de-registered from the Market between 01 October and 31 October 2019:

| Party Name                            | Party ID  | Participant<br>ID | Unit ID   |
|---------------------------------------|-----------|-------------------|-----------|
| ESB                                   | PY_000022 | PT_500021         | GU_501690 |
| Axpo UK Limited                       | PY_000027 | PT_400028         | GU_401260 |
| Harp Energy Supply Limited            | PY_000178 | PT_400217         | GU_402170 |
| Harp Energy Supply Limited            | PY_000178 | PT_400217         | SU_400220 |
| Brookfield Renewable Supply 4 Limited | PY_000191 | PT_400230         | GU_402310 |
| Brookfield Renewable Supply 4 Limited | PY_000191 | PT_400230         | GU_402320 |
| Cloghaneleskirt Energy Supply Limited | PY_000195 | PT_402542         | SU_400330 |
| Teevurcher Supply Limited             | PY_000183 | PT_400215         | SU_400224 |
| B&R Supply Limited                    | PY_000196 | PT_400237         | SU_400233 |

Table 3 – De-Registrations October 2019

#### **1.1** Termination of Participants

There were no terminating parties in October 2019.

#### 1.2 Suspension of Participants

No Suspension Orders were issued by the Market Operator in October 2019.

## 2 Trading and Settlement Code Breaches

| Trading and Settlement Code Breaches |                        |       |       |  |
|--------------------------------------|------------------------|-------|-------|--|
|                                      | Area                   | Major | Minor |  |
| Data Providers                       |                        | -     | 4     |  |
| Market Participants                  | Clearing               | 5     | -     |  |
|                                      | Credit Risk Management | 1     | -     |  |
| Market Operator Balancing Market     |                        | 2     | 33    |  |
|                                      | Funds Transfer         | -     | -     |  |
|                                      | Credit Risk Management |       | -     |  |
|                                      | -                      | -     |       |  |
| Total 8 37                           |                        |       |       |  |

Breaches of the Trading and Settlement Code were noted in the following areas:

Further details of each of the Trading and Settlement Code breaches noted above are set out in **Appendix A.** 

Key:

- Major Breach late publishing of settlement documents, default notices issued for non-payment or similar.
- Minor Breach deadlines not met, but no financial implication to Participants. This includes late posting of settlement runs.

Table 4 – Trading and Settlement Code Breaches

#### **3** Balancing Market Settlements

#### 3.1 Indicative and Initial Settlement Runs

For Historical information please see Appendix B – Historical Settlement Information.

The following series of tables and graphs represents the publications of Indicative and Initial Settlement runs. Every working day SEMO is obliged to issue Indicative and Initial settlement run statements.

| Settlement Runs completed 01/10/2019 - 31/10/2019 |    |    |  |  |
|---|----|----|--|--|
| Indicative Initial                                |    |    |  |  |
| On Time   | 12 | 18 |  |  |
| Same Day Late                                     | 0  | 4  |  |  |
| > 1 Day Late                                      | 19 | 9  |  |  |
| Total runs  | 31 | 31 |  |  |

Table 5 - Settlement Runs completed 01/10/2019 - 31/10/2019

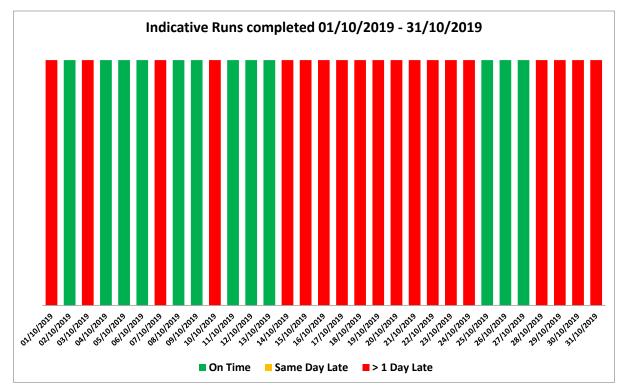


Figure 1 Indicative Settlement Runs Completed

Further details on publication times can be found in Appendix C

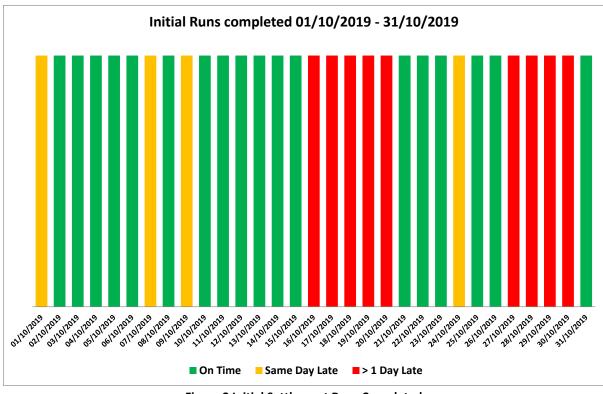


Figure 2 Initial Settlement Runs Completed

Further details on publication times can be found in Appendix C

#### 3.2 Settlement Documents

The following table represents the publications of Initial Settlement Documents. SEMO is obliged to issue initial Settlement Documents 5 working days after the last day of the billing period.

| Settlement Documents completed 01/10/2019 - 31/10/2019 |   |  |  |
|--|---|--|--|
| No. of Weeks   |   |  |  |
| On Time  | 3 |  |  |
| Same Day Late  | 0 |  |  |
| > 1 Day Late   | 1 |  |  |
| Total runs   | 4 |  |  |

Table 6 - Settlement Documents completed 01/10/2019 - 31/10/2019

For further details on the delay to Settlement Documents please see Appendix A.

#### 3.3 M+4 and M+13 Resettlement

M+4 Resettlement occurred on time for the month of October 2019 as scheduled in the Settlement Calendar.

M+13 Resettlement was not published on time as per the settlement calendar. The first M+13 resettlement was due to commence on October 25<sup>th</sup> 2019 however this was delayed until November 2019. Further details on this can be found in **Appendix A.** 

#### 4 Financial Statistics

#### 4.1 Cash Flow positions for Balancing Market, Capacity Market and Market Operator Charges

The Balancing Market reflects actions taken by the TSOs to keep the system balanced, for example, for differences between the market schedule and actual system demand. It determines the imbalance settlement price for settlement of these balancing actions. This includes any uninstructed deviations from a participant's notified ex-ante position. All data displayed in this section displays Initial data from 01 October 2019 to 31 October 2019.

- Positive values indicate Payments were greater than Charges
- Negative values indicate Charges were greater than Payments
- All figures are in Euro

| Balancing Market Cash Flow Position                  |   |             |  |  |  |
|--|---|-------------|--|--|--|
| Component  | € Payment/Charge                                  |             |  |  |  |
| CDISCOUNT  | Discount Payment                                  | 9,056,138   |  |  |  |
| CPREMIUM   | Premium Payment                                   | 8,690,764   |  |  |  |
| CFC  | Fixed Cost Payment or Charge                      | 3,344,558   |  |  |  |
| CIMB   | Imbalance Payment or Charge                       | 2,528,224   |  |  |  |
| CAOOPO   | Offer Price Only Accepted Offer Payment or Charge | 88,273      |  |  |  |
| CCURL  | CCURL Curtailment Payment or Charge               |             |  |  |  |
| CABBPO Bid Price Only Accepted Bid Payment or Charge |   | 0           |  |  |  |
| CTEST  | Testing Charge                                    | -12,560     |  |  |  |
| CDIFFCWD   | Within-day Difference Charge                      | -26,090     |  |  |  |
| CCA  | Currency Adjustment Charge                        | -43,406     |  |  |  |
| CUNIMB   | Uninstructed Imbalance Charge                     | -245,432    |  |  |  |
| CSOCDIFFP  | Difference Payment Socialisation Charge           | -317,368    |  |  |  |
| CREV   | Residual Error Volume Charge                      | -1,885,296  |  |  |  |
| CIMP   | Imperfections Charge                              | -30,167,919 |  |  |  |
|  | Total -8,985,688                                  |             |  |  |  |

**Table 7 - Balancing Market Cash Flow Position** 

The Capacity Market is designed to help ensure that the generation capacity in Ireland and Northern Ireland (including Storage, Demand Side Units and Interconnector capacity) is sufficient to meet demand and that the regulatory approved generation adequacy standard is satisfied.

| Capacity Market Cash Flow Position |  |                  |  |  |
|------------------------------------|--|------------------|--|--|
| Component                          | Component Name                               | € Payment/Charge |  |  |
| ССР                                | Fixed Market Operator Charge Generator Units | 29,047,160.75    |  |  |
| CCC                                | Fixed Market Operator Charge Supplier Units  | -28,851,658.17   |  |  |
| Total 195,502.58                   |  |                  |  |  |

Table 8 - Capacity Market Cash Flow Position

Market Operator charges are used to recover the costs of administering the market.

| Market Operator Charges |  |               |  |  |  |
|-------------------------|--|---------------|--|--|--|
| Component               | Component Component Name                     |               |  |  |  |
| CMOAU                   | Fixed Market Operator Charge Generator Units | -58,756.33    |  |  |  |
| CMOAV                   | Fixed Market Operator Charge Supplier Units  | -1,512.50     |  |  |  |
| CVMO                    | Variable Market Operator Charge              | -1,125,495.45 |  |  |  |
|                         | Total -1,185,764.28                          |               |  |  |  |

Table 9 - Market Operator Charges

#### 4.2 Financial Changes between Initial Settlement and Subsequent Reruns

M+4 Resettlement has been completed for Settlement Dates 30/12/2018 to 02/02/2019 during the month of October 2019. The tables below display the differences between the Initial run and the most recent resettlement run (M+4).

| Balancing Market Resettlement    |              |              |             |  |  |  |  |
|----------------------------------|--------------|--------------|-------------|--|--|--|--|
| Component Initial M+4 Difference |              |              |             |  |  |  |  |
| CABBPO                           | €383,513     | €98,404      | -€401,210   |  |  |  |  |
| CAOOPO                           | €1,887,227   | -€146,810    | -€2,023,730 |  |  |  |  |
| CCA                              | -€53,980     | -€53,525     | €1,103      |  |  |  |  |
| CCURL                            | -€267,246    | -€260,950    | €5,550      |  |  |  |  |
| CDIFFCNP                         | -€7,023,537  | -€6,984,789  | €38,748     |  |  |  |  |
| CDIFFCWD                         | -€697,545    | -€640,742    | €66,751     |  |  |  |  |
| CDIFFPIMB                        | €1,466,955   | €1,355,411   | -€111,544   |  |  |  |  |
| CDISCOUNT                        | €16,349,396  | €16,266,487  | €688,711    |  |  |  |  |
| CFC                              | €8,626,129   | €16,663,466  | €12,694,247 |  |  |  |  |
| CIMB                             | €2,628,733   | €5,213,721   | €3,510,992  |  |  |  |  |
| CIMP                             | -€18,691,531 | -€18,581,928 | €172,432    |  |  |  |  |
| CPREMIUM                         | €11,070,021  | €10,806,841  | -€502,855   |  |  |  |  |
| CREV                             | -€2,664,568  | -€2,635,986  | €48,534     |  |  |  |  |
| CSOCDIFFP                        | -€1,337,005  | -€1,319,098  | €17,907     |  |  |  |  |
| CTEST                            | -€25,357     | -€25,357     | €0          |  |  |  |  |
| CUNIMB                           | -€400,795    | -€404,331    | €48,385     |  |  |  |  |
| Total                            | €11,250,410  | €19,350,815  | €14,254,023 |  |  |  |  |

Table 10 - Balancing Market Resettlement

|             | Capacity Market Resettlement |               |               |  |  |  |  |  |  |
|-------------|------------------------------|---------------|---------------|--|--|--|--|--|--|
| Component   | Initial                      | M+4           | Difference    |  |  |  |  |  |  |
| ССС         | -7,023,537.49                | -6,984,789.00 | 38,748.49     |  |  |  |  |  |  |
| ССР         | -697,545.26                  | -640,741.95   | 66,751.04     |  |  |  |  |  |  |
| CSOCDIFFP   | 8,888,131.92                 | 1,355,411.49  | -7,532,720.43 |  |  |  |  |  |  |
| Grand Total | 1,167,049.17                 | -6,270,119.46 | -7,427,220.90 |  |  |  |  |  |  |

Table 11 - Capacity Market Resettlement

|             | Market Operator Charges Resettlement |             |            |  |  |  |  |  |
|-------------|--------------------------------------|-------------|------------|--|--|--|--|--|
| Component   | Initial                              | M+4         | Difference |  |  |  |  |  |
| CMOAU       | -€1,337,005                          | -€1,319,098 | €17,907    |  |  |  |  |  |
| CMOAV       | €0                                   | €0          | €0         |  |  |  |  |  |
| CVMO        | €0                                   | €0          | €0         |  |  |  |  |  |
| Grand Total | -€1,337,005                          | -€1,319,098 | €17,907    |  |  |  |  |  |

Table 12 - Market Operator Charges Resettlement

Financial Statistics Disclaimer: the above information represents settlement data aggregated during the month in assessment, which may be different to the accounting data audited post settlement period.

#### 5 Query Management

#### 5.1 General Queries

The statistics presented in Table 14 - Helpdesk Query Statistics cover the month of October 2019.

| Received | Resolved | Open |
|----------|----------|------|
| 172      | 122      | 50   |

Table 13 – Helpdesk Query Statistics

The average resolution time for queries in October 2019 was 2.6 working days.

#### Definitions

- Resolved refers to queries resolved within October 2019, and includes queries raised before this time.
- Resolution Time (Working Days) refers to average time to resolve, in working days, for this category of query. It is calculated based on all queries for the category, not just October 2019.
- Open refers to queries raised but not resolved as of 31st of October 2019

#### 5.2 Settlement Queries

There were 29 Formal Settlement queries raised in October 2019.

17 have been upheld, 2 not upheld. 10 are unresolved formal queries that are currently under investigation.

| Topic (upheld Queries)               | Number of<br>Queries |
|--------------------------------------|----------------------|
| CFC                                  | 5                    |
| ССР                                  | 4                    |
| CUNIMB                               | 2                    |
| CCURL                                | 1                    |
| Metering                             | 1                    |
| CPREMIUM                             | 1                    |
| CDISCOUNT                            | 1                    |
| САООРО                               | 1                    |
| QAA                                  | 1                    |
| Table 14 - Unheld Settlement Queries | hy Topic             |

Further Details on Settlement queries that have been upheld can be found in Appendix D.

A full list of all unresolved Settlement queries raised in October 2019 can be found in **Appendix D.** 

#### 5.3 Disputes

Please see below table which represents the volume of Disputes raised in October 2019.

| Торіс              | Number of<br>Disputes |   | Disputes<br>not upheld | Disputes<br>Rejected | Disputes<br>withdrawn |
|--------------------|-----------------------|---|------------------------|----------------------|-----------------------|
| Settlement Dispute | 1                     | 1 |                        |                      |                       |

Table 15 – Upheld Dispute Queries by Topic

#### 6 Imbalance Price

#### 6.1 Imbalance Price

There are two types of Imbalance Price referred to in this section; the Imbalance Price which is the price associated with a 5 Minute Imbalance Pricing Period; and secondly, an Imbalance Settlement Price which is calculated as the average of six "5 Minute Imbalance Prices" for a corresponding 30 minute Imbalance Settlement Period.

**Figure 3** below shows the Imbalance Settlement Prices for October 2019. All system calculated Imbalance Settlement Prices are published on this graph; both the Market Back Up Price and the 30 minute average of the Imbalance Price. The average Imbalance Settlement Price for October was €47.79.

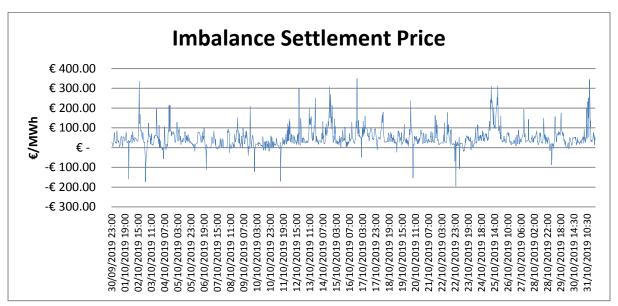


Figure 3 – Imbalance Settlement Price

**Figure 4** below shows the Quantity Weighted Ex-Ante Price as a comparator to the Imbalance Settlement Price. The Quantity Weighted Ex-Ante Price is the value used by SEMO as the Market Back Up Price, should the Market Operator not be able to calculate an Imbalance Settlement Price; based on the average of the six Imbalance Prices for a given Imbalance Settlement Period.

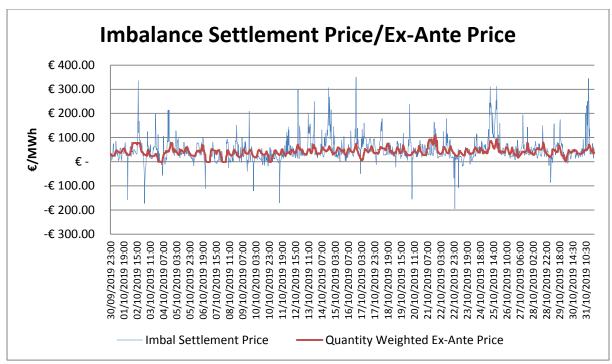


Figure 4 –Imbalance Settlement Price & Quantity Weighted Ex-Ante Price Comparison

**Figure 5** below highlights the monthly Highest, Lowest and Average half-hour Imbalance Prices for the period October 2019.

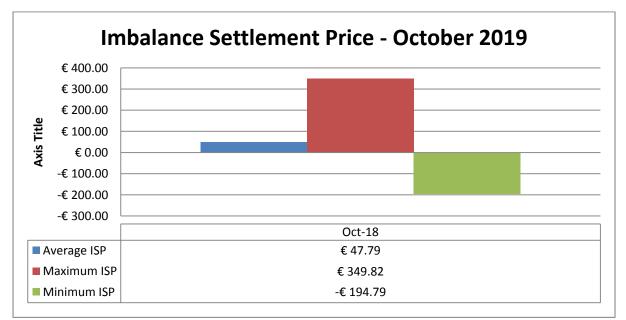


Figure 5 – Highest, Lowest and Average Imbalance Prices

#### 6.2 Exchange Rate

The SEM is a dual currency market, Units based in Northern Ireland submit their Offer Data in GBP. All GBP Offer Data is converted to EUR as part of the Balancing Market price setting process. The GBP to EUR exchange rate is captured below in **Figure 6**.

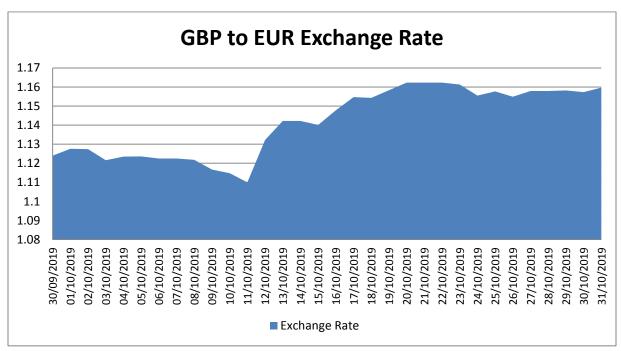


Figure 6 – GBP to EUR Exchange Rate

#### 6.3 Imbalance Price Generation and Backup Price

The Market Back Up Price is calculated and published automatically by the Market Systems in the event that one or more 5 minute Imbalance Prices have not been calculated for an Imbalance Settlement Period. During this calendar Month there were 132 Market Back Up Prices published; as a result 310 missed Imbalance Prices<sup>1</sup>.

<sup>&</sup>lt;sup>1</sup> If one or more five minute Imbalance Prices are not published in one Imbalance Settlement Period, then the Market Back up Price is used as the corresponding Imbalance Settlement Price.

### 7 Modifications

#### 7.1 Balancing Market – Trading & Settlement Code Modification Management

The tables that follow give an overview of the activity that has taken place between 01 October 2019 and 31 October 2019. Table 16 shows the dates and number of Modifications Committee Meetings and Working Groups that took place over this period.

| Meeting | Date                          | Location |
|---------|-------------------------------|----------|
| 94      | 24 <sup>th</sup> October 2019 | Belfast  |

Table 16: Balancing Market: Trading & Settlement Code Modifications Committee Meetings

At the Modifications Committee Meeting, decisions are made with regard to progressing various Modification Proposals. Table 17 gives an outline of the amount of activity that has taken place over this period.

| Modification Proposal Activity | Total |
|--------------------------------|-------|
| Raised                         | 6     |
| Alternative Versions raised    | 1     |
| Withdrawn                      | 1     |
| Deferred                       | 5     |
| Extension Granted              | 0     |
| Recommended for Approval       | 6     |
| Recommended for Rejection      | 0     |
| Further Work Required          | 0     |
| Approved                       | 1     |
| Rejected                       | 0     |

Table 17 - Modification Proposal Activity

#### 7.2 2019 - Modifications Chair and Vice Chair Elections

The election for Chair and Vice-Chair took place in September and concluded in October with Paraic Higgins (ESB) voted as Chair and Andrew Burke (IWEA) elected to the position of Vice-Chair.

#### 7.3 Balancing Market - Modifications Process Development

Modification Proposals were considered at bimonthly Modifications Committee Meetings alternating between Belfast and Dublin or conference call where applicable (see Table 16).

Full details of all modifications progressed during the year are available in the <u>Balancing Market</u> <u>Modifications section</u> of the SEMO website.

#### **Recommended for Approval**

- Mod\_03\_19 Amended application of the Market Back Up Price if an Imbalance Price(s) fails to circulate
- Mod\_04\_19 Running indicative settlements on all days
- Mod\_16\_19 Codification of TSO FNDDS Methodology and System Service Flag for DSU Settlement
- Mod\_18\_19 Clarification to apply Recoverable Start Up Costs to DSUs
- Mod\_19\_19 Determining use of Complex Commercial Offer Data in Settlement when required information is not available
- Mod\_20\_19 Changing Day-ahead Difference Quantity to Day-ahead Trade Quantity in Within-day Difference Charge Calculations

#### **RA Decision Approved**

• Mod\_10\_19 Removal of negative QBOAs related to dispatchable priority dispatch units from the imbalance price

#### Withdrawn

• Mod\_06\_19 Determination of the Marginal Energy Action Price where no energy is available in the Net Imbalance Volume

#### 8 Central Systems

#### 8.1 System Releases

Once defects have been raised, the issue is assessed in the wider defect pool and assigned to a code drop in line with its severity and priority. Drop dates to test have been agreed with our vendor, with release to production plans provided based on successful test closures. Please see below the Releases from vendor that have gone into production in October 2019.

**Release D** – Deployed to production 15<sup>th</sup> of October 2019.

#### 8.2 System Availability

The table below gives the system availability values for the month of October 2019.

| System / Application        | Annual Availability % |
|-----------------------------|-----------------------|
| Settlements (CSB)           | 100                   |
| MI                          | 100                   |
| MA                          | 100                   |
| Reporting                   | 100                   |
| Website                     | 99.98                 |
| Average System Availability | 99.996                |

Table 18 - Monthly Availability

#### 8.3 Known Issues Report

For details regarding system errors please refer to the latest Known Issues Report published on the <u>SEMO</u> website.

# 8.4 Limited Communication Failure (LCF), General Communication Failure (GCF) and General System Failure (GSF)

There was one Limited Communication Failure encountered during the Month of October 2019.

• A Limited Communication Failure was declared on the 31<sup>st</sup> October 2019, the Market Participant submitted an xml to the Market Operator to load in back up mode. The xml failed validation; no further attempts were made by the Market Participant to resubmit their Offer Data via back up mode.

## **Appendix A: Trading and Settlement Code Breaches**

#### **Meter Data Provider Breaches**

| <b>Ops Date Identified</b> | Run Type | Issue  | <b>MDP</b> Provider | Issue Type                               | Description      | T&SC Breach | Status |
|----------------------------|----------|--------|---------------------|--|------------------|-------------|--------|
| 02/10/2019                 | D+1      | Timing | MRSO                | File Submission of metered data          | Delay of 70 mins | Minor       | Closed |
| 10/10/2019                 | D+4      | Timing | SONI MDP            | File Submission of metered data          | Delay of 41 mins | Minor       | Closed |
| 31/10/2019                 | D+4      | Timing | SONI MDP            | File Submission of metered data          | Delay of 49 mins | Minor       | Closed |
| 07/10/2019                 | D+1      | Timing | EirGrid MDP         | File Submission of Actual Availabilities | Delay of 26 mins | Minor       | Closed |

#### Table 19 - Meter data provider breaches

#### **Market Participant Breaches**

| PT Name                                     | Invoiced Period | Market | Default issued due to | Default letter Issued | T&SCBreach | Status |
|---|-----------------|--------|-----------------------|-----------------------|------------|--------|
| Next Kraftwerke GmbH                        | WK_37_2019      | BMCRM  | Timing                | Yes                   | Major      | Closed |
| EP Ballylumford Limited                     | WK_38_2019      | BMCRM  | Timing                | Yes                   | Major      | Closed |
| Templederry Renewable Energy Supply Limited | Wk_39_2019      | BMCRM  | Timing                | Yes                   | Major      | Closed |
| Dublin Waste to Energy                      | Wk_39_2019      | BMCRM  | Timing                | Yes                   | Major      | Closed |
| Dan Twomey Waterpower Engineering Limited.  | Wk_39_2019      | BMCRM  | Timing                | Yes                   | Major      | Closed |

#### **Table 20 Clearing Default Notices**

| <b>OPS Date Identified</b> | PT_Name    | Issue Type | Default Letter Sent | Cause                            | Resolution   | Closed | T&SC Breach |
|----------------------------|------------|------------|---------------------|----------------------------------|--------------|--------|-------------|
| 29/10/2019                 | Gortmullan | Cradit     | Voc                 | CCIN was not resolved within the | Invoice Paid | Vac    | Major       |
| 29/10/2019                 | Gortinunan | an Credit  | Yes                 | T&S code time frames             | 02/11/2019   | Yes    |             |

Table 21 - Credit Default Notices

#### **Market Operator Breaches**

| Ops Date Identified   | Periods<br>affected |            | Quality<br>or<br>Timing | Party | lssue Type                           | Description                            | Cause   | Resolution   | T&SC<br>Breach | Status |
|---|---------------------|------------|-------------------------|-------|--------------------------------------|--|---|--|----------------|--------|
| 01/10/19 & 03/10/19   | 2                   | Indicative | Timing                  | SEMO  | Settlements Data issue               | Indicative runs were published<br>late | Delay with the set-up of<br>registration capacity data<br>for new tariff year | Data set-up for settlements<br>allowing processing to continue   | Minor          | Closed |
| 07/10/19<br>10/10/19<br>14/10/19 - 19/10/19<br>23/10/19 - 24/10/19<br>28/10/19 - 31/10/19 | 14                  | Indicative | Timing                  | SEMO  | Settlements Data<br>processing issue | Indicative runs were published<br>late | Instruction Profiler data<br>processing issues                                | Instruction Profiler data<br>processing issues resolved<br>allowing processing to<br>continue. (IP Push times, IP<br>Clock change issue) | Minor          | Closed |
| 20/10/19  | 1                   | Indicative | Timing                  | SEMO  | Settlements Data<br>processing issue | Indicative runs were published<br>late | Reliability Options scaling<br>factor data incorrect                          | Reliability Options scaling<br>factor data corrected allowing<br>processing to continue  | Minor          | Closed |
| 21/10/19 - 22/10/19   | 2                   | Indicative | Timing                  | SEMO  | Settlements Data issue               | Indicative runs were published<br>late | Issue with importing actual   | Actual availabilities and<br>dispatch instructions imported<br>allowing processing to continue   | Minor          | Closed |

#### Table 22 – Delays to Indicative Settlement

| Ops Date Identified | Periods<br>affected |         | Quality<br>or<br>Timing | Party | Issue Type             | Description                    | Cause   | Resolution   | T&SC<br>Breach | Status |
|---------------------|---------------------|---------|-------------------------|-------|------------------------|--------------------------------|---|--|----------------|--------|
|                     |                     | Initial | Timing                  | SEMO  | Additional analysis    | Initial run was published late |   | Analysis completed to allow  | Minor          | Closed |
|                     |                     |         |                         |       | required               |                                | on settlement outputs                                   | initial run to be published  |                |        |
| 01/10/19            | 1                   |         |                         |       |                        |                                |   |  |                |        |
|                     |                     | Initial | Timing                  | SEMO  | Additional analysis    | Initial run was published late | Additional analysis required                            | Analysis completed to allow  | Minor          | Closed |
|                     |                     |         |                         |       | required               |                                | on settlement outputs                                   | initial run to be published  |                |        |
| 07/10/19            | 1                   |         |                         |       |                        |                                |   |  |                |        |
|                     |                     | Initial | Timing                  | SEMO  | Additional analysis    | Initial run was published late | Additional analysis required                            | Analysis completed to allow  | Minor          | Closed |
|                     |                     |         |                         |       | required               |                                | on settlement outputs                                   | initial run to be published  |                |        |
| 09/10/19            | 1                   |         |                         |       |                        |                                |   |  |                |        |
|                     |                     |         |                         |       |                        |                                | Issue with importing actual availabilities and dispatch | Actual availabilities and<br>dispatch instructions imported<br>allowing processing to continue |                |        |
| 16/10/19            | 1                   | Initial | Timing                  | SEMO  | Settlements Data issue | Initial run was published late | instructions  |  | Minor          | Closed |
|                     |                     |         |                         |       |                        |                                |   | SONI MDP data re-submitted   |                |        |
|                     |                     |         |                         |       |                        |                                |   | and imported, Intial data  |                |        |
|                     |                     |         |                         |       |                        |                                | Instruction Profiler data                               | pushed through again and   |                |        |
|                     |                     |         |                         |       |                        |                                | processing issues with SONI                             | Instruction Profiler data  |                |        |
|                     |                     |         |                         |       |                        |                                | MDP data. Indicative data                               | processing issues resolved   |                |        |
|                     |                     |         |                         |       | Settlements Data       |                                | getting imported as Intial                              | allowing processing to   |                |        |
| 17/10/19 - 20/10/19 | 4                   | Initial | Timing                  | SEMO  | processing issue       | Initial run was published late | data.   | continue.  | Minor          | Closed |
|                     |                     |         |                         |       | Settlements Data       |                                |   | Bill case completed allowing   |                |        |
| 24/10/19            | 1                   | Initial | Timing                  | SEMO  | processing issue       | Initial run was published late | over one hour to complete                               | initial run to be published  | Minor          | Closed |
|                     |                     |         |                         |       |                        |                                |   | Instruction Profiler data  |                |        |
|                     |                     |         |                         |       |                        |                                |   | processing issues resolved   |                |        |
|                     |                     |         |                         |       |                        |                                | Instruction Profiler data                               | allowing processing to   |                |        |
|                     |                     |         |                         |       |                        |                                | processing issues due to                                | continue. (IP Clock change issue   |                |        |
|                     |                     |         |                         |       | Settlements Data       |                                | clock change and pricing                                | fix applied, pricing fix re-   |                |        |
| 27/10/19 - 30/10/19 | 4                   | Initial | Timing                  | SEMO  | processing issue       | Initial run was published late | defect fix applied                                      |  | Minor          | Closed |

#### Table 23 – Delays to Initial Settlement

| Ops Date Identified     | Periods<br>affected | Run Type | Quality<br>or<br>Timing | Party | lssue Type       | Description                 | Cause  | Resolution   | T&SC<br>Breach | Status |
|-------------------------|---------------------|----------|-------------------------|-------|------------------|-----------------------------|--|--|----------------|--------|
| 30/09/2018 - 06/09/2018 | 1                   | M+13     | Timing                  |       | processing issue | M+13 run was published late | Instruction Profiler data<br>processing issues | Instruction Profilor issue for<br>Initial Settlement and<br>Settlement Documents which<br>occurred during October 2019<br>had a knock on impact to the<br>M+13 schedule. | Minor          | Closed |

Table 24 – Delay to M+13 Resettlement

| Ops Date Identified | Periods<br>affected | Run Type                | Quality<br>or<br>Timing | Party | Issue Type       | Description  | Cause   | Resolution   | T&SC<br>Breach | Status |
|---------------------|---------------------|-------------------------|-------------------------|-------|------------------|--|---|--|----------------|--------|
| 13/10/19 - 19/10/19 |                     | Settlement<br>Documents | Timing                  |       | Settlements Data | Initials for the 17th - 19th<br>delayed and were published<br>late, this caused Settlement<br>Documents to be delayed by<br>one business day | Instruction Profiler data<br>processing issues with SONI<br>MDP data. Indicative data<br>was also getting imported<br>as Intial data. | SONI MDP data re-submitted<br>and imported, Intial data<br>pushed through again and<br>Instruction Profiler data<br>processing issues resolved<br>allowing processing to<br>continue. Settlement<br>Documents published on the<br>29th October, with payments in<br>and out dates adjusted by one<br>day due to delay. | Major          | Closed |
| 30/09/18 - 06/09/18 |                     | Settlement              |                         |       | Settlements Data | M+13 run was published late  | Instruction Profiler data<br>processing issues  | Instruction Profilor issue for<br>Initial Settlement and<br>Settlement Documents which<br>occurred during October 2019<br>had a knock on impact to the   | Major          | Closed |

Table 25 – Delays to Settlement Documents

| Settleme   | Settlements : July 2019 data key process updates |            |                     |            |                                   |                   |  |  |
|--|--|------------|---------------------|------------|-----------------------------------|-------------------|--|--|
| Settlement<br>Dates                                      | Run Category                                     | Run Type   | Runs to<br>complete | On<br>Time | Delayed – Same<br>Day publication | Delayed >1<br>Day |  |  |
| 1 <sup>st</sup> - 31 <sup>st</sup>                       | Settlements                                      | Indicative | 31                  | 17         | 4                                 | 10                |  |  |
| 1 <sup>st</sup> - 31 <sup>st</sup>                       | Settlements                                      | Initial    | 31                  | 29         | 2                                 | -                 |  |  |
| Sep 30 <sup>th</sup> 2018 –<br>Oct 27 <sup>th</sup> 2018 | M+4<br>Resettlement                              | Weekly     | 28                  | 28         | -                                 | -                 |  |  |
| 1 <sup>st</sup> - 31 <sup>st</sup>                       | Credit<br>Reports                                | Daily      | 66                  | 66         | -                                 | -                 |  |  |
| 1 <sup>st</sup> - 31 <sup>st</sup>                       | Payments In                                      | Weekly     | 4                   | 4          | -                                 | -                 |  |  |
| 1 <sup>st</sup> – 31 <sup>st</sup>                       | Payments Out                                     | Weekly     | 4                   | 4          | -                                 | -                 |  |  |
| 1 <sup>st</sup> -31 <sup>st</sup>                        | Settlement<br>Documents                          | Weekly     | 4                   | 4          |                                   |                   |  |  |

## **Appendix B: Historical Settlement Information**

Figure 7 - Settlement Information July 2019

## Settlements : August 2019 data key process updates

| Settlement<br>Dates                                     | Run<br>Category         | Run Type   | Runs to<br>complete | On<br>Time | Delayed – Same<br>Day publication | Delayed >1<br>Day |
|---|-------------------------|------------|---------------------|------------|-----------------------------------|-------------------|
| 1 <sup>st</sup> – 31st                                  | Settlements             | Indicative | 31                  | 19         | 3                                 | 8                 |
| 1 <sup>st</sup> - 31 <sup>st</sup>                      | Settlements             | Initial    | 31                  | 28         | 3                                 | -                 |
| Oct 28 <sup>th</sup> 2018<br>– Dec 1 <sup>st</sup> 2018 | M+4<br>Resettlement     | Weekly     | 28                  | 28         | -                                 | -                 |
| 1 <sup>st</sup> - 31 <sup>st</sup>                      | Credit<br>Reports       | Daily      | 66                  | 66         | -                                 | -                 |
| 1 <sup>st</sup> - 31 <sup>st</sup>                      | Payments In             | Weekly     | 4                   | 4          | -                                 | -                 |
| 1 <sup>st</sup> - 31 <sup>st</sup>                      | Payments<br>Out         | Weekly     | 4                   | 4          | -                                 | -                 |
| 1 <sup>st</sup> – 31 <sup>st</sup>                      | Settlement<br>Documents | Weekly     | 4                   | 4          |                                   |                   |

| Settleme  | Settlements : Sep 2019 data process updates |            |                     |            |                                   |                   |  |  |  |
|---|---|------------|---------------------|------------|-----------------------------------|-------------------|--|--|--|
| Settlement<br>Dates                                     | Run Category                                | Run Type   | Runs to<br>complete | On<br>Time | Delayed – Same<br>Day publication | Delayed >1<br>Day |  |  |  |
| 1 <sup>st</sup> - 30 <sup>th</sup>                      | Settlements                                 | Indicative | 30                  | 10         | 9                                 | 11                |  |  |  |
| $1^{st} - 30^{th}$                                      | Settlements                                 | Initial    | 30                  | 17         | 6                                 | 7                 |  |  |  |
| Dec 2 <sup>nd</sup> 2018 –<br>Dec 29 <sup>th</sup> 2018 | M+4<br>Resettlement                         | Weekly     | 28                  | 28         | -                                 | -                 |  |  |  |
| 1 <sup>st</sup> - 30 <sup>th</sup>                      | Credit<br>Reports                           | Daily      | 66                  | 66         | -                                 | -                 |  |  |  |
| 1 <sup>st</sup> - 30 <sup>th</sup>                      | Payments In                                 | Weekly     | 4                   | 4          | -                                 | -                 |  |  |  |
| 1 <sup>st</sup> - 30 <sup>th</sup>                      | Payments Out                                | Weekly     | 4                   | 4          | -                                 | -                 |  |  |  |
| Aug 25 <sup>th</sup> – Sep<br>21 <sup>st</sup>          | Settlement<br>Documents                     | Weekly     | 4                   | 1          | 2                                 | 1                 |  |  |  |

Figure 9 - Settlement Information September 2019

## **Appendix C: Settlement Publication Timings**

#### **Indicative Settlement**

| <b>Operational Date</b> | Market | Run        | Period End Date | Target Date | Target Time      | Publish Time     |
|-------------------------|--------|------------|-----------------|-------------|------------------|------------------|
| 02/10/2019              | BALIMB | Indicative | 01/10/2019      | 02/10/2019  | 02/10/2019 17:00 | 03/10/2019 15:49 |
| 03/10/2019              | BALIMB | Indicative | 02/10/2019      | 03/10/2019  | 03/10/2019 17:00 | 03/10/2019 16:34 |
| 04/10/2019              | BALIMB | Indicative | 03/10/2019      | 04/10/2019  | 04/10/2019 17:00 | 07/10/2019 13:00 |
| 07/10/2019              | BALIMB | Indicative | 04/10/2019      | 07/10/2019  | 07/10/2019 17:00 | 07/10/2019 14:29 |
| 07/10/2019              | BALIMB | Indicative | 05/10/2019      | 07/10/2019  | 07/10/2019 17:00 | 07/10/2019 15:09 |
| 07/10/2019              | BALIMB | Indicative | 06/10/2019      | 07/10/2019  | 07/10/2019 17:00 | 07/10/2019 15:40 |
| 08/10/2019              | BALIMB | Indicative | 07/10/2019      | 08/10/2019  | 08/10/2019 17:00 | 09/10/2019 08:49 |
| 09/10/2019              | BALIMB | Indicative | 08/10/2019      | 09/10/2019  | 09/10/2019 17:00 | 09/10/2019 15:25 |
| 10/10/2019              | BALIMB | Indicative | 09/10/2019      | 10/10/2019  | 10/10/2019 17:00 | 10/10/2019 15:45 |
| 11/10/2019              | BALIMB | Indicative | 10/10/2019      | 11/10/2019  | 11/10/2019 17:00 | 14/10/2019 11:49 |
| 14/10/2019              | BALIMB | Indicative | 11/10/2019      | 14/10/2019  | 14/10/2019 17:00 | 14/10/2019 14:43 |
| 14/10/2019              | BALIMB | Indicative | 12/10/2019      | 14/10/2019  | 14/10/2019 17:00 | 14/10/2019 15:33 |
| 14/10/2019              | BALIMB | Indicative | 13/10/2019      | 14/10/2019  | 14/10/2019 17:00 | 14/10/2019 16:01 |
| 15/10/2019              | BALIMB | Indicative | 14/10/2019      | 15/10/2019  | 15/10/2019 17:00 | 16/10/2019 16:18 |
| 16/10/2019              | BALIMB | Indicative | 15/10/2019      | 16/10/2019  | 16/10/2019 17:00 | 17/10/2019 07:42 |
| 17/10/2019              | BALIMB | Indicative | 16/10/2019      | 17/10/2019  | 17/10/2019 17:00 | 18/10/2019 08:33 |
| 18/10/2019              | BALIMB | Indicative | 17/10/2019      | 18/10/2019  | 18/10/2019 17:00 | 21/10/2019 09:24 |
| 21/10/2019              | BALIMB | Indicative | 18/10/2019      | 21/10/2019  | 21/10/2019 17:00 | 22/10/2019 09:00 |
| 21/10/2019              | BALIMB | Indicative | 19/10/2019      | 21/10/2019  | 21/10/2019 17:00 | 22/10/2019 09:05 |
| 21/10/2019              | BALIMB | Indicative | 20/10/2019      | 21/10/2019  | 21/10/2019 17:00 | 22/10/2019 11:32 |
| 22/10/2019              | BALIMB | Indicative | 21/10/2019      | 22/10/2019  | 22/10/2019 17:00 | 23/10/2019 13:37 |
| 23/10/2019              | BALIMB | Indicative | 22/10/2019      | 23/10/2019  | 23/10/2019 17:00 | 28/10/2019 08:26 |
| 24/10/2019              | BALIMB | Indicative | 23/10/2019      | 24/10/2019  | 24/10/2019 17:00 | 28/10/2019 14:39 |
| 25/10/2019              | BALIMB | Indicative | 24/10/2019      | 25/10/2019  | 25/10/2019 17:00 | 28/10/2019 15:11 |
| 29/10/2019              | BALIMB | Indicative | 25/10/2019      | 29/10/2019  | 29/10/2019 17:00 | 29/10/2019 08:22 |
| 29/10/2019              | BALIMB | Indicative | 26/10/2019      | 29/10/2019  | 29/10/2019 17:00 | 29/10/2019 08:24 |
| 29/10/2019              | BALIMB | Indicative | 27/10/2019      | 29/10/2019  | 29/10/2019 17:00 | 29/10/2019 08:26 |
| 29/10/2019              | BALIMB | Indicative | 28/10/2019      | 29/10/2019  | 29/10/2019 17:00 | 06/11/2019 12:08 |
| 30/10/2019              | BALIMB | Indicative | 29/10/2019      | 30/10/2019  | 30/10/2019 17:00 | 06/11/2019 12:30 |
| 31/10/2019              | BALIMB | Indicative | 30/10/2019      | 31/10/2019  | 31/10/2019 17:00 | 06/11/2019 13:25 |
| 01/11/2019              | BALIMB | Indicative | 31/10/2019      | 01/11/2019  | 01/11/2019 17:00 | 06/11/2019 14:31 |

Table 26 – Indicative Settlement Publication times

#### **Initial Settlement**

| <b>Operational Date</b> | Market | Run     | Period End Date | Target Date | Target Time      | Publish Time     |
|-------------------------|--------|---------|-----------------|-------------|------------------|------------------|
| 08/10/2019              | BALIMB | Initial | 01/10/2019      | 08/10/2019  | 08/10/2019 12:00 | 08/10/2019 15:00 |
| 09/10/2019              | BALIMB | Initial | 02/10/2019      | 09/10/2019  | 09/10/2019 12:00 | 09/10/2019 10:45 |
| 10/10/2019              | BALIMB | Initial | 03/10/2019      | 10/10/2019  | 10/10/2019 12:00 | 10/10/2019 10:00 |
| 11/10/2019              | BALIMB | Initial | 04/10/2019      | 11/10/2019  | 11/10/2019 12:00 | 10/10/2019 15:33 |
| 11/10/2019              | BALIMB | Initial | 05/10/2019      | 11/10/2019  | 11/10/2019 12:00 | 10/10/2019 16:03 |
| 11/10/2019              | BALIMB | Initial | 06/10/2019      | 11/10/2019  | 11/10/2019 12:00 | 11/10/2019 09:50 |
| 14/10/2019              | BALIMB | Initial | 07/10/2019      | 14/10/2019  | 14/10/2019 12:00 | 14/10/2019 12:31 |
| 15/10/2019              | BALIMB | Initial | 08/10/2019      | 15/10/2019  | 15/10/2019 12:00 | 15/10/2019 10:40 |
| 16/10/2019              | BALIMB | Initial | 09/10/2019      | 16/10/2019  | 16/10/2019 12:00 | 16/10/2019 14:10 |
| 17/10/2019              | BALIMB | Initial | 10/10/2019      | 17/10/2019  | 17/10/2019 12:00 | 17/10/2019 07:48 |
| 18/10/2019              | BALIMB | Initial | 11/10/2019      | 18/10/2019  | 18/10/2019 12:00 | 17/10/2019 15:44 |
| 18/10/2019              | BALIMB | Initial | 12/10/2019      | 18/10/2019  | 18/10/2019 12:00 | 18/10/2019 07:44 |
| 18/10/2019              | BALIMB | Initial | 13/10/2019      | 18/10/2019  | 18/10/2019 12:00 | 18/10/2019 09:18 |
| 21/10/2019              | BALIMB | Initial | 14/10/2019      | 21/10/2019  | 21/10/2019 12:00 | 21/10/2019 10:25 |
| 22/10/2019              | BALIMB | Initial | 15/10/2019      | 22/10/2019  | 22/10/2019 12:00 | 22/10/2019 11:02 |
| 23/10/2019              | BALIMB | Initial | 16/10/2019      | 23/10/2019  | 23/10/2019 12:00 | 25/10/2019 16:24 |
| 24/10/2019              | BALIMB | Initial | 17/10/2019      | 24/10/2019  | 24/10/2019 12:00 | 28/10/2019 13:10 |
| 25/10/2019              | BALIMB | Initial | 18/10/2019      | 25/10/2019  | 25/10/2019 12:00 | 28/10/2019 13:53 |
| 25/10/2019              | BALIMB | Initial | 19/10/2019      | 25/10/2019  | 25/10/2019 12:00 | 29/10/2019 08:31 |
| 25/10/2019              | BALIMB | Initial | 20/10/2019      | 25/10/2019  | 25/10/2019 12:00 | 29/10/2019 08:35 |
| 29/10/2019              | BALIMB | Initial | 21/10/2019      | 29/10/2019  | 29/10/2019 12:00 | 29/10/2019 08:46 |
| 29/10/2019              | BALIMB | Initial | 22/10/2019      | 29/10/2019  | 29/10/2019 12:00 | 29/10/2019 11:45 |
| 30/10/2019              | BALIMB | Initial | 23/10/2019      | 30/10/2019  | 30/10/2019 12:00 | 30/10/2019 11:22 |
| 31/10/2019              | BALIMB | Initial | 24/10/2019      | 31/10/2019  | 31/10/2019 12:00 | 31/10/2019 12:14 |
| 01/11/2019              | BALIMB | Initial | 25/10/2019      | 01/11/2019  | 01/11/2019 12:00 | 01/11/2019 11:32 |
| 01/11/2019              | BALIMB | Initial | 26/10/2019      | 01/11/2019  | 01/11/2019 12:00 | 01/11/2019 11:49 |
| 01/11/2019              | BALIMB | Initial | 27/10/2019      | 01/11/2019  | 01/11/2019 12:00 | 06/11/2019 15:13 |
| 04/11/2019              | BALIMB | Initial | 28/10/2019      | 04/11/2019  | 04/11/2019 12:00 | 07/11/2019 09:44 |
| 05/11/2019              | BALIMB | Initial | 29/10/2019      | 05/11/2019  | 05/11/2019 12:00 | 07/11/2019 10:19 |
| 06/11/2019              | BALIMB | Initial | 30/10/2019      | 06/11/2019  | 06/11/2019 12:00 | 07/11/2019 11:05 |
| 07/11/2019              | BALIMB | Initial | 31/10/2019      | 07/11/2019  | 07/11/2019 12:00 | 07/11/2019 11:39 |

Table 27 – Initial Settlement Publication times

## Appendix D: List of Queries by Type

| Date Sent  | Due Date   | Query Ref No. | Charge Component            |
|------------|------------|---------------|-----------------------------|
| 01/10/2019 | 29/10/2019 | F0085200      | CFC                         |
| 01/10/2019 | 29/10/2019 | F0085202      | CFC                         |
| 01/10/2019 | 29/10/2019 | F0085207      | CCURL                       |
| 07/10/2019 | 19/11/2019 | F0085228      | CFC                         |
| 07/10/2019 | 05/11/2019 | F0085229      | Actual Availabilities       |
| 08/10/2019 | 06/11/2019 | F0085230      | QM                          |
| 09/10/2019 | 07/11/2019 | F0085231      | CSU, CSUR                   |
| 09/10/2019 | 07/11/2019 | F0085236      | ССР                         |
| 10/10/2019 | 08/11/2019 | F0085239      | CAOOPO, CPREMIUM, CDISCOUNT |
| 14/10/2019 | 12/11/2019 | F0085242      | ССР                         |
| 14/10/2019 | 12/11/2019 | F0085243      | ССР                         |
| 16/10/2019 | 14/11/2019 | F0085248      | QM                          |
| 16/10/2019 | 28/11/2019 | F0085251      | CFC                         |
| 24/10/2019 | 22/11/2019 | F0085276      | CUNIMB                      |
| 24/10/2019 | 22/11/2019 | F0085277      | CUNIMB                      |
| 29/10/2019 | 26/11/2019 | F0085293      | ССР                         |
| 29/10/2019 | 26/11/2019 | F0085294      | ССР                         |

Table 28- Upheld Queries

| Date Sent  | Due Date   | Query Ref No. | Charge Component |
|------------|------------|---------------|------------------|
| 18/10/2019 | 02/12/2019 | F0085265      | CDISCOUNT        |
| 18/10/2019 | 02/12/2019 | F0085268      | CPREMIUM         |
| 21/10/2019 | 03/12/2019 | F0085269      | CDISCOUNT        |
| 25/10/2019 | 09/12/2019 | F0085280      | CUNIMB           |
| 29/10/2019 | 26/11/2019 | F0085286      | CAOOPO           |
| 29/10/2019 | 26/11/2019 | F0085287      | CUNIMB           |
| 29/10/2019 | 26/11/2019 | F0085288      | CUNIMB           |
| 30/10/2019 | 27/11/2019 | F0085296      | CIMB             |
| 30/10/2019 | 27/11/2019 | F0085297      | ССР              |
| 31/10/2019 | 28/11/2019 | F0085298      | CUNIMB           |

Table 29- Unresolved Formal Queries