

Market Operator's Performance Report

January 2022

Contents

С	Contents2			
E>	ecuti	ve Summary4		
1	I Joining and Terminating Parties and Units5			
	1.1	Balancing Market5		
	1.1 T	ermination of Participants5		
	1.2 S	uspension of Participants5		
2	Tra	ading and Settlement Code Breaches6		
3	Ва	lancing Market Settlements7		
	3.1	Indicative and Initial Settlement Runs (includes daily BALIMB, MO and CRM)7		
	3.2	Settlement Documents8		
	3.3	M+4, M+13 and Ad-hoc Resettlement8		
	3.4	Credit Reports Publications9		
4	Fir	nancial Statistics10		
	4.1 C	ash Flow positions for Balancing Market, Capacity Market and Market Operator		
	Char	ges10		
	4.2 F	inancial Changes between Initial Settlement and Subsequent Reruns		
5	Qı	uery Management13		
	5.1	General Queries13		
	5.2	Settlement Queries14		
	5.3	Disputes14		
6	Im	balance Price15		
	6.1 lı	mbalance Price15		
	6.2 E	xchange Rate17		
	6.3 lı	mbalance Price Generation and Backup Price17		
7	M	odifications18		
	7.1	Balancing Market – Trading & Settlement Code Modification Management18		
	7.2	Balancing Market - Modifications Process Development18		
8	Ce	ntral Systems19		
	8.1	System Releases19		
	8.2	System Availability19		
	8.3 K	nown Issues Report19		

	8.4	Limited Communication Failure (LCF), General Communication Failure (GCF) and	
	Genei	ral System Failure (GSF)	19
9	Арр	pendix A: Trading and Settlement Code Breaches	20
10	Арр	pendix B: Historical Settlement Information	22
11	Арр	pendix C: Settlement Publication Timings	24
12	Арр	pendix D: List of Queries by Type	26

Executive Summary

On 1 October 2018 the Integrated Single Electricity Market (I-SEM) went live and is now the enduring operational electricity market in Ireland and Northern Ireland.

This Single Electricity Market Operator's (SEMO) performance report covers the month of operation of January 2022 and is published in accordance with section B16.2 of the Trading and Settlement Code and the SEM Committee decision paper issued for the Legacy SEM market.

During the month of January 2022:

- There were 12 late publications of Indicative and Initial Settlement runs as per the Trading and Settlement Code timelines
- KIR ID #244,933 Billcase performance for last day of billing period had an impact on publication timelines.
- 5 out of 5 Settlement Documents issued on time
- There were 4 payment defaults by Participants
- No new parties joined the market, 0 units de-registered and 2 new units registered in the market
- There were 7 Credit defaults by 1 Participant and 2 Credit breaches as per the Trading and Settlement code timelines
- 209 general queries were received, and 201 general queries were resolved, with 35 in progress

SEMO welcomes all comments on the contents of this report. Comments should be sent preferably in email format to <u>info@sem-o.com</u>. The intention is for SEMO and the Regulatory Authorities to consult on the framework for reporting based on comments and feedback received and to implement any revisions where necessary.

1 Joining and Terminating Parties and Units

1.1 Balancing Market

No new parties went effective in the Market between 01 January and 31 January 2022.

2 new units went effective in the Market between 01 January and 31 January 2022:

Party Name	Party ID	Participant ID	Unit ID	Effective date
ElectroRoute Energy Supply Limited	PY_000171	PT_502534	GU_504030	05/01/2022
ElectroRoute Energy Supply Limited	PY_000171	PT_502534	GU_504040	05/01/2022

Table 1 – Registrations January 2021

0 units de-registered from the Market between 01 January and 31st January 2022.

1.1 Termination of Participants

There were no terminating parties in January 2022.

1.2 Suspension of Participants

No suspension orders were issued by the Market Operator in January 2022.

2 Trading and Settlement Code Breaches

Trading and Settlement Code Breaches				
	Area			
Data Providers			3	
Market Participants	Clearing	4	-	
	Credit Risk Management	7	0	
Market Operator	Balancing Market Settlement	0	12	
	Clearing	-	-	
	Credit Risk Management	0	2	
	Other	-	-	
Total	Total 11 17			

Breaches of the Trading and Settlement Code were noted in the following areas:

Table 2 – Trading and Settlement Code Breaches

Further details of each of the Trading and Settlement Code breaches noted above are set out in **Appendix A.**

Key:

- Major Breach late publishing of settlement documents, default notices issued for non-payment or similar.
- Minor Breach deadlines not met, but no financial implication to Participants. This includes late posting of settlement runs.

3 Balancing Market Settlements

3.1 Indicative and Initial Settlement Runs (includes daily BALIMB, MO and CRM)

For Historical information please see **Appendix B** – Historical Settlement Information.

The following series of tables and graphs represents the publications of Indicative and Initial Settlement runs. Every working day SEMO is obliged to issue Indicative and Initial settlement run statements.

Settlement Runs completed 01/01/2022 – 31/01/2022		
	Indicative	Initial
On Time	20	30
Same Day Late	2	1
> 1 Day Late	9	0
Total runs	31	31

Table 3 - Settlement Runs completed 01/01/2022 - 31/01/2022

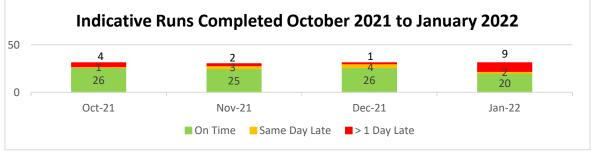


Figure 1 - Indicative Settlement Runs Completed

Further details on publication times can be found in Appendix C.



Figure 2 - Initial Settlement Runs Completed

Further details on publication times can be found in **Appendix C.**

3.2 Settlement Documents

The following table represents the publications of Initial Settlement Documents. SEMO is obliged to issue initial Settlement Documents 4 working days after the last day of the billing period.

Settlement Documents completed 01/01/2022 - 31/01/2022		
	No. of Weeks	
On Time	5	
Same Day Late	0	
> 1 Day Late	0	
Total runs	5	

 Table 4 - Settlement Documents completed 01/01/2022 - 31/01/2022

3.3 M+4, M+13 and Ad-hoc Resettlement

The following table represents the publications of Resettlement runs for the month of January.

Resettlement Runs for Operational Dates 01/01/2022 - 31/01/2022			
Resettlement	Number Billing Periods	Resettlement Period	Resettlement Period End
Run	Resettled	Start Date	Date
M+4	6	22/08/2021	02/10/2021
M+13	6	22/11/2020	02/01/2021
Ad-Hoc	5	04/08/2019	07/09/2019

 Table 5 – Resettlement Runs for Operational Dates 01/01/2022 – 31/01/2022

3.4 Credit Reports Publications

There were 48 Credit reports published on time, out of an expected 50 Credit reports.

2 Delayed

04/01/2022: Analysis required on high number of breaches.

12/01/2022: Internal processing time took longer than expected.

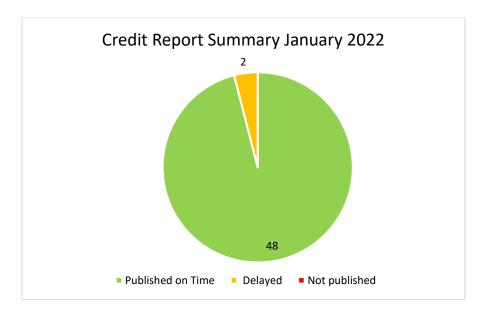


Figure 3 - Credit Report Summary January 2022

4 Financial Statistics

4.1 Cash Flow positions for Balancing Market, Capacity Market and Market Operator Charges

The Balancing Market reflects actions taken by the TSOs to keep the system balanced, for example, for differences between the market schedule and actual system demand. It determines the imbalance settlement price for settlement of these balancing actions. This includes any uninstructed deviations from a participant's notified ex-ante position. All data displayed in this section displays Initial data from 01 January 2022 to 31 January 2022.

- Positive values indicate Payments were greater than Charges
- Negative values indicate Charges were greater than Payments
- All figures are in Euro

	Balancing Market Cashflow Position				
Component	Component Component Name				
CIMP	Imperfections Charge	-31,349,037			
CIMB	Imbalance Payment or Charge	-7,963,444			
CCURL	Offer Price Only Accepted Offer Payment or Charge	-2,010,562			
CREV	Residual Error Volume Charge	-1,290,016			
CUNIMB	Uninstructed Imbalance Charge	-1,011,687			
CAOOPO	Bid Price Only Accepted Bid Payment or Charge	-779,463			
CDIFFCWD	Fixed Cost Payment or Charge	-7,506			
CABBPO	Imbalance Payment or Charge	43,995			
CFC	Currency Adjustment Charge	5,032,312			
CDISCOUNT	Discount Payment	16,247,957			
CPREMIUM	Premium Payment	16,839,637			
	Total -6,247,813				

Table 6 - Balancing Market Cash Flow Position

The Capacity Market is designed to help ensure that the generation capacity in Ireland and Northern Ireland (including Storage, Demand Side Units and Interconnector capacity) is sufficient to meet demand and that the regulatory approved generation adequacy standard is satisfied.

Capacity Market Cash Flow Position					
Component	Component Name	€ Payment/Charge			
ССР	Fixed Market Operator Charge Generator Units	31,364,096			
CCC	Fixed Market Operator Charge Supplier Units	-35,500,539			
	Total -4,136,442				

Market Operator charges are used to recover the costs of administering the market:

Market Operator Charges				
Component	Component Name	€ Payment/Charge		
CMOAU	Fixed Market Operator Supplier Charge	-86,058		
CMOAV	Fixed Market Operator Generator Charge	-2,103		
CVMO	Variable Market Operator Charge	-1,865,933		
	Total -1,954,095			

Table 8 - Market Operator Charges

4.2 Financial Changes between Initial Settlement and Subsequent Reruns

During the month of January 2022:

- M+4 Resettlement has been completed for Settlement Dates 29/08/2021 to 02/10/2021.
- M+13 Resettlement has been completed for Settlement Dates 29/11/2020 to 02/01/2021.
- Adhoc Resettlement has been completed for Settlement Dates 04/08/2019 to 07/09/2019.

The tables below display the differences between the previous settlement run and the most recent resettlement run (either M+4, M+13 or Adhoc). The differences are then rolled up to the component charge level and combined for both M+4, M+13 and Adhoc.

Balancing Market Resettlement		
Component	Difference	
CEADSUIMB	-€72,970	
CFC	-€63,141	
CCURL	-€7,204	
CTEST	€0	
CDIFFCWD	€17,528	
CDIFFCNP	€0	
CSOCDIFFP	€345	
CCA	€452	
CDIFFPIMB	€139,786	
САВВРО	€65,081	
САООРО	€16,247	
CREV	€47,357	
CPREMIUM	€143,426	
CUNIMB	€70,540	
CIMP	€292,612	
CDISCOUNT	€213,901	
CIMB	€7,612,563	
Total	€8,549,494	

Table 9 - Balancing Market Resettlement

Capacity Market Resettlement				
Component Difference				
CCC	€331,344			
CCP €13,450				
Total €344,794				

Table 10 - Capacity Market Resettlement

Market Operator Charges Resettlement				
Component Difference				
CMOAV	€3,511			
CVMO	€15,416			
CMOAU €138,484				
Total €157,410				

Table 11 - Market Operator Charges Resettlement

Financial Statistics Disclaimer: the above information represents settlement data aggregated during the month in assessment, which may be different to the accounting data audited post settlement period.

5 Query Management

5.1 General Queries

The statistics presented in Table 12 - Helpdesk Query Statistics cover the month of January 2022.

Received	Resolved	Open
209	201	35

The average resolution time for queries in January 2022 was 4.6 working days.

Definitions

- Resolved refers to queries resolved within January 2022, and includes queries raised before this time.
- Resolution Time (Working Days) refers to average time to resolve, in working days for this category of query. It is calculated based on all queries for the category, not just January 2022.
- Open refers to queries raised but not resolved as of 31st of January 2022.

5.2 Settlement Queries

There were 17 Formal Settlement queries raised in January 2022.

13 have been upheld, 1 was rejected and 3 were not upheld.

Topic (upheld Queries)	Number of Queries
CFC	4
CIMB	4
CUNIMB	2
CPREMIUM	2
ССР	1

Table 13 – Upheld Settlement Queries by Topic

Further Details on Settlement queries that have been upheld can be found in **Appendix D.**

A full list of all unresolved Settlement queries raised for the month can be found in **Appendix D.**

5.3 Disputes

No Disputes were raised in the month of January 2022.

6 Imbalance Price

6.1 Imbalance Price

There are two types of Imbalance Price referred to in this section; the Imbalance Price which is the price associated with a 5 Minute Imbalance Pricing Period; and secondly, an Imbalance Settlement Price which is calculated as the average of six 5 Minute Imbalance Prices for a corresponding 30 minute Imbalance Settlement Period.

Figure 4 below shows the Imbalance Settlement Prices for January 2022. All system calculated Imbalance Settlement Prices are published on this graph; both the Market Back Up Price and the 30 minute average of the Imbalance Price. The average Imbalance Settlement Price for January was €180.27.

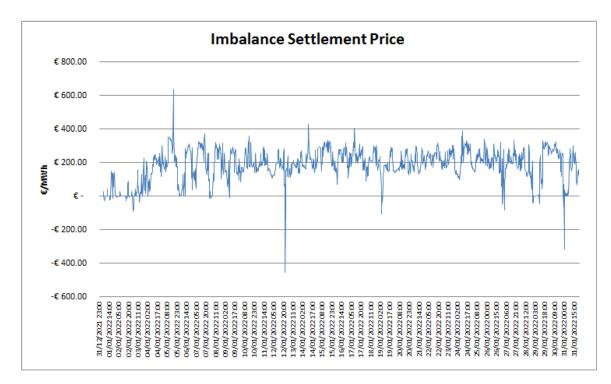


Figure 4 – Imbalance Settlement Price

Figure 5 below shows the Quantity Weighted Ex-Ante Price as a comparator to the Imbalance Settlement Price. The Quantity Weighted Ex-Ante Price is the value used by SEMO as the Market Back Up Price, should the Market Operator not be able to calculate an Imbalance Settlement Price; based on the average of the six 5 Minute Imbalance Prices for a given Imbalance Settlement Period.

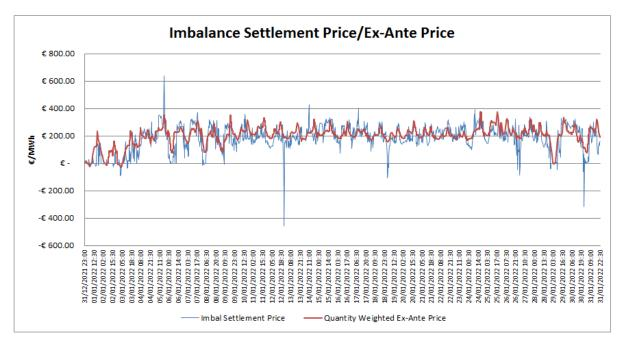


Figure 5 – Imbalance Settlement Price & Quantity Weighted Ex-Ante Price Comparison

Figure 6 below highlights the monthly Highest, Lowest and Average half-hour Imbalance Prices for the period January 2022.

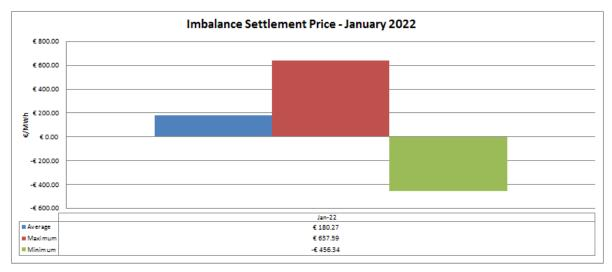


Figure 6 – Highest, Lowest and Average Imbalance Prices

6.2 Exchange Rate

The SEM is a dual currency market, Units based in Northern Ireland submit their Offer Data in GBP. All GBP Offer Data is converted to EUR as part of the Balancing Market price setting process. The GBP to EUR exchange rate is captured below in **Figure 7**.

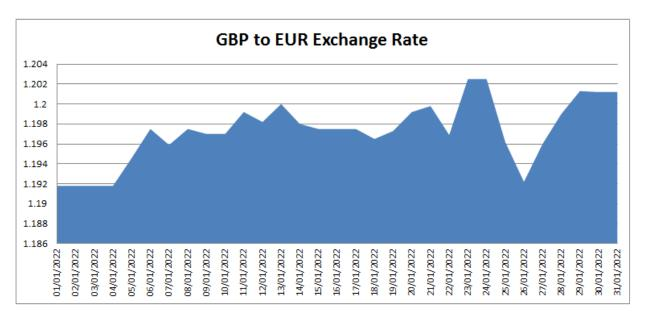


Figure 7 – GBP to EUR Exchange Rate

6.3 Imbalance Price Generation and Backup Price

The Market Back Up Price is calculated and published automatically by the Market Systems in the event that one or more 5 minute Imbalance Prices have not been calculated for an Imbalance Settlement Period. During this calendar month, there were 8 Market Back Up Prices published as a result of missed Imbalance Prices¹.

As a result of the approved Mod_03_19 and the implementation of Release G, the Back Up Price is now calculated at a 5-Minute level rather than a 30-Minute level. During this calendar Month, there were 101 Backup Prices (5MIN) applied as a result of a scheduled system outage and 37 Backup Prices (5MIN) applied as a result of performance issues.

¹ Prior to Release G, if one or more five minute Imbalance Prices are not published in one Imbalance Settlement Period, then the Market Back up Price is used as the corresponding Imbalance Settlement Price.

7 Modifications

7.1 Balancing Market – Trading & Settlement Code Modification Management

The tables that follow give an overview of the activity that has taken place between 1st January 2022 and 31st January 2022. Table 14 shows the dates and number of Modifications Committee Meetings and Working Groups that took place over this period.

Meeting	Date	Location
No meetings scheduled for January 2022		

Table 14 - Balancing Market: Trading & Settlement Code Modifications Committee Meetings

At the Modifications Committee Meeting, decisions are made with regard to progressing various Modification Proposals. Table 15 gives an outline of the amount of activity that has taken place over this period.

Modification Proposal Activity	Total
Raised	0
Alternative Versions raised	0
Withdrawn	0
Deferred	0
Extension Granted	0
Recommended for Approval	0
Recommended for Rejection	0
Further Work Required	0
RA Decision Approved	0
RA Decision Rejected	0

Table 15 - Modification Proposal Activity

7.2 Balancing Market - Modifications Process Development

Modification Proposals were considered at bimonthly Modifications Committee Meetings alternating between Belfast and Dublin or conference call where applicable (see Table 14).

Full details of all modifications progressed during the year are available in the <u>Balancing Market</u> <u>Modifications section</u> of the SEMO website.

8 Central Systems

8.1 System Releases

There was one Market System Release deployed during the month of January 2022.

• Release "H.1" was successfully deployed to schedule on the evening of Tuesday the 25th of January.

8.2 System Availability

The table below gives the system availability values for the month of January 2022:

System / Application	Annual Availability %
Settlements (CSB)	100%
MI	100%
MA	100%
Reporting (reports publication in the MPI)	100%
Website (availability)	100%
Average System Availability	100%

Table 16 - Monthly Availability

8.3 Known Issues Report

For details regarding system errors please refer to the latest Known Issues Report published on the <u>SEMO website</u>.

8.4 Limited Communication Failure (LCF), General Communication Failure (GCF) and General System Failure (GSF)

There were no LCFs during the months of January 2022.

There was no GCF during the months of January 2022.

There were no GSFs during the month of January 2022.

9 Appendix A: Trading and Settlement Code Breaches

Meter Data Provider Breaches

Ops Date Identified	Run Type	Issue	MDP Provider	Issue Type	Description T&SC Breach	T&SC Breach	Status
05/01/2022	D+1	Timing	SONI	File submission of Metering data	Delay of 30 mins	Minor	Closed
12/01/2022	D+1	Timing	MRSO	File submission of Metering data	Delay of 20 mins	Minor	Closed
12/01/2022	D+1	Timing	MRSO	File submission of Metering data	Delay of 22 mins	Minor	Closed

Table 17 - Meter Data Provider Breaches

Market Participant Breaches

PT Name	Invoice period	Market	Default issued due to	Default letter issued T	T & SC Breach	Status
Panda Power Limited	WK_50_2021	BMCRM	Timing	Yes	Major	Closed
Fuinneamh Gaoithe Teoranta	DEC_2021	MO	Timing	Yes	Major	Closed
Crystal Energy Limited	DEC_2021	MO	Timing	Yes	Major	Closed
Endeco - Wirelite Sensors Limited	DEC_2021	MO	Timing	Yes	Major	Closed

Table 18 - Clearing Default Notices

Ops Date indentified	PT Name	Issue Type	Default Letter Sent	Cause	Resolution
04/01/2022	PT_400069 G.A.E.L Force Power	Credit	yes	CCIN was not resolved within the T& S Code timeframes	PT does not have a collateral account. New LOC to follow
11/01/2022	PT_400069 G.A.E.L Force Power	Credit	yes	CCIN was not resolved within the T& S Code timeframes	PT does not have a collateral account. New LOC to follow
12/01/2022	PT_400069 G.A.E.L Force Power	Credit	yes	CCIN was not resolved within the T& S Code timeframes	PT does not have a collateral account. New LOC to follow
17/01/2022	PT_400069 G.A.E.L Force Power	Credit	yes	CCIN was not resolved within the T& S Code timeframes	PT does not have a collateral account. New LOC to follow
20/01/2022	PT_400069 G.A.E.L Force Power	Credit	yes	CCIN was not resolved within the T& S Code timeframes	PT does not have a collateral account. New LOC to follow
25/01/2022	PT_400069 G.A.E.L Force Power	Credit	yes	CCIN was not resolved within the T& S Code timeframes	PT does not have a collateral account. New LOC to follow
28/01/2022	PT_400069 G.A.E.L Force Power	Credit	yes	CCIN was not resolved within the T& S Code timeframes	PT does not have a collateral account. New LOC to follow

Table 19 – Credit Risk Management (Major)

Market Operator Breaches

Ops Date Indentified	PT Name	Issue Type	Cause	Closed	T &SC Breach
04/01/2022	All	Non-Publication	Analysis Required	Yes	Minor
12/01/2022	All	Non-Publication	Internal processing time	Yes	Minor

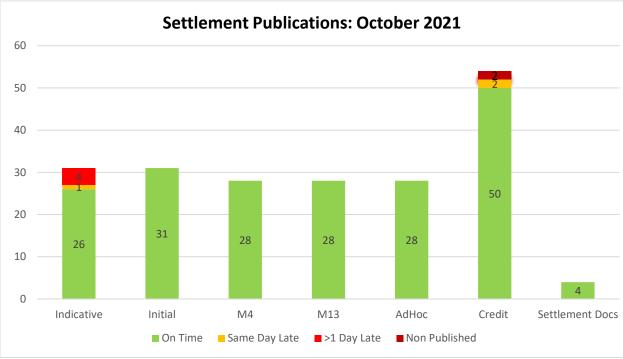
Table 20 - Credit Risk Management (Minor)

Settlement Date	Periods Affected	Run Type	Quality or Timing	Party	Issue Type	Description	Cause	Resolution	T&SC Breach	Status
1st, 2nd,3rd,15th, 16th	5	Indicative	Timing	SEMO	Known Issue Report (KIR) #244,943	Billcase performance for last day of billing period	Processing delayed due to longer than expected processing times	Processing continued and Indicatives completed after target date	Minor	Closed
4th,5th	2	Indicative	Timing	SEMO	Late Settlement Data	Late Meter Data Provider (MDP) data	SONI MDP data received late	MDP data received and Indicatives completed late after target date	Minor	Closed
12th	1	Indicative	Timing	SEMO	Late Settlement Data	Late Meter Data Provider (MDP) data	MRSO MDP data received late	MDP data received and Indicatives completed late on target date	Minor	Closed
20th	1	Indicative	Timing	SEMO	Processing Issue	Issue with PUSH processing	PUSH failure	PUSH issue resolved and Indicatives completed late after target date	Minor	Closed
24th	1	Indicative	Timing	SEMO	Processing Timeline	Overrun of processing time required	Processing delayed due to longer than expected processing times	Processing continued and Indicatives completed late on target date	Minor	Closed
26th	1	Indicative	Timing	SEMO	Processing Timeline	Overrun of processing time required	Processing delayed due to longer than expected processing times	Processing continued and Indicatives completed late after target date	Minor	Closed

Table 21 – Delays to Indicative Settlemen

Settlement Date	Periods Affected	Run Type	Quality or Timing	Party	Issue Type	Description	Cause	Resolution	T&SC Breach	Status
17th	1	Initial	Timing	SEMO	Processing Timeline	Overrun of processing time required	Processing delayed due to longer than expected processing times	Processing continued and Initials completed late on target date	Minor	Closed

Table 22 –	Delays to Initial	Settlement
------------	--------------------------	------------



10 Appendix B: Historical Settlement Information



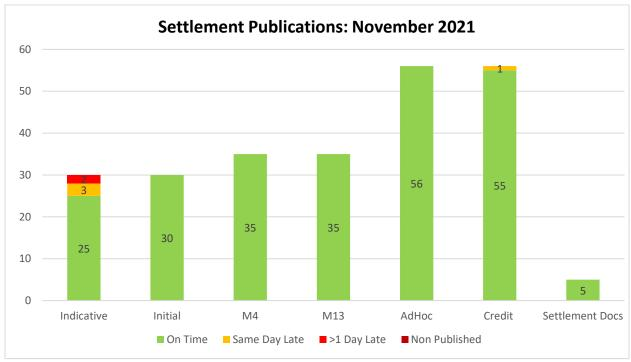


Figure 8 - Settlement Information November 2021

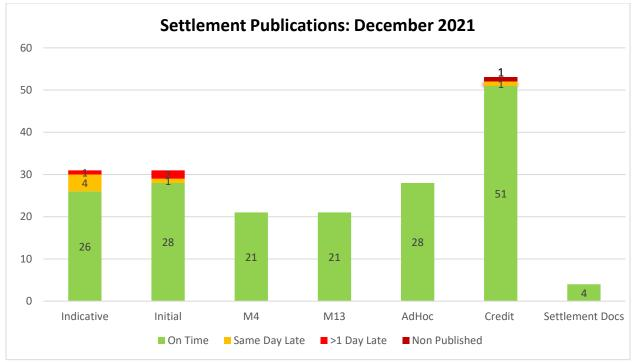


Figure 9 - Settlement Information December 2021

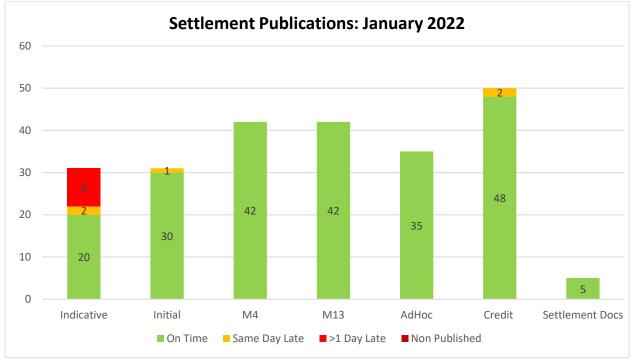


Figure 10 - Settlement Information January 2022

11 Appendix C: Settlement Publication Timings

Indicative Settlement

Operational Date	Market	Run	Period End Date	Target Date & Time	Publish Date & Time
04/01/2022	BALIMB	Indicative	01/01/2022	04/01/2022 17:00	05/01/2022 09:14
04/01/2022	BALIMB	Indicative	02/01/2022	04/01/2022 17:00	05/01/2022 09:18
04/01/2022	BALIMB	Indicative	03/01/2022	04/01/2022 17:00	05/01/2022 09:40
05/01/2022	BALIMB	Indicative	04/01/2022	05/01/2022 17:00	07/01/2022 11:04
06/01/2022	BALIMB	Indicative	05/01/2022	06/01/2022 17:00	07/01/2022 11:32
07/01/2022	BALIMB	Indicative	06/01/2022	07/01/2022 17:00	07/01/2022 16:37
10/01/2022	BALIMB	Indicative	07/01/2022	10/01/2022 17:00	10/01/2022 15:38
10/01/2022	BALIMB	Indicative	08/01/2022	10/01/2022 17:00	10/01/2022 16:34
10/01/2022	BALIMB	Indicative	09/01/2022	10/01/2022 17:00	10/01/2022 16:56
11/01/2022	BALIMB	Indicative	10/01/2022	11/01/2022 17:00	11/01/2022 16:35
12/01/2022	BALIMB	Indicative	11/01/2022	12/01/2022 17:00	12/01/2022 16:48
13/01/2022	BALIMB	Indicative	12/01/2022	13/01/2022 17:00	13/01/2022 18:39
14/01/2022	BALIMB	Indicative	13/01/2022	14/01/2022 17:00	14/01/2022 16:44
17/01/2022	BALIMB	Indicative	14/01/2022	17/01/2022 17:00	17/01/2022 15:52
17/01/2022	BALIMB	Indicative	15/01/2022	17/01/2022 17:00	18/01/2022 09:14
17/01/2022	BALIMB	Indicative	16/01/2022	17/01/2022 17:00	18/01/2022 09:39
18/01/2022	BALIMB	Indicative	17/01/2022	18/01/2022 17:00	18/01/2022 16:38
19/01/2022	BALIMB	Indicative	18/01/2022	19/01/2022 17:00	19/01/2022 16:44
20/01/2022	BALIMB	Indicative	19/01/2022	20/01/2022 17:00	20/01/2022 16:43
21/01/2022	BALIMB	Indicative	20/01/2022	21/01/2022 17:00	24/01/2022 11:20
24/01/2022	BALIMB	Indicative	21/01/2022	24/01/2022 17:00	24/01/2022 14:33
24/01/2022	BALIMB	Indicative	22/01/2022	24/01/2022 17:00	24/01/2022 15:31
24/01/2022	BALIMB	Indicative	23/01/2022	24/01/2022 17:00	24/01/2022 16:24
25/01/2022	BALIMB	Indicative	24/01/2022	25/01/2022 17:00	25/01/2022 17:07
26/01/2022	BALIMB	Indicative	25/01/2022	26/01/2022 17:00	26/01/2022 16:13
27/01/2022	BALIMB	Indicative	26/01/2022	27/01/2022 17:00	28/01/2022 11:29
28/01/2022	BALIMB	Indicative	27/01/2022	28/01/2022 17:00	28/01/2022 16:45
31/01/2022	BALIMB	Indicative	28/01/2022	31/01/2022 17:00	31/01/2022 14:53
31/01/2022	BALIMB	Indicative	29/01/2022	31/01/2022 17:00	31/01/2022 16:05
31/01/2022	BALIMB	Indicative	30/01/2022	31/01/2022 17:00	31/01/2022 16:56
01/02/2022	BALIMB	Indicative	31/01/2022	01/02/2022 17:00	01/02/2022 16:29

Table 23 – Indicative Settlement Publication time

Initial Settlement

Operational Date	Market	Run	Period End Date	Target Date & Time	Publish Date & Time
10/01/2022	BALIMB	Initial	01/01/2022	07/01/2022 12:00	07/01/2022 11:27
10/01/2022	BALIMB	Initial	02/01/2022	07/01/2022 12:00	07/01/2022 11:37
10/01/2022	BALIMB	Initial	03/01/2022	10/01/2022 12:00	10/01/2022 11:03
11/01/2022	BALIMB	Initial	04/01/2022	11/01/2022 12:00	11/01/2022 10:57
12/01/2022	BALIMB	Initial	05/01/2022	12/01/2022 12:00	12/01/2022 11:20
13/01/2022	BALIMB	Initial	06/01/2022	13/01/2022 12:00	13/01/2022 11:15
14/01/2022	BALIMB	Initial	07/01/2022	14/01/2022 12:00	13/01/2022 15:58
14/01/2022	BALIMB	Initial	08/01/2022	14/01/2022 12:00	13/01/2022 16:57
14/01/2022	BALIMB	Initial	09/01/2022	14/01/2022 12:00	14/01/2022 11:27
17/01/2022	BALIMB	Initial	10/01/2022	17/01/2022 12:00	17/01/2022 11:25
18/01/2022	BALIMB	Initial	11/01/2022	18/01/2022 12:00	18/01/2022 11:30
19/01/2022	BALIMB	Initial	12/01/2022	19/01/2022 12:00	19/01/2022 11:05
20/01/2022	BALIMB	Initial	13/01/2022	20/01/2022 12:00	20/01/2022 10:48
21/01/2022	BALIMB	Initial	14/01/2022	21/01/2022 12:00	20/01/2022 15:26
21/01/2022	BALIMB	Initial	15/01/2022	21/01/2022 12:00	20/01/2022 17:13
21/01/2022	BALIMB	Initial	16/01/2022	21/01/2022 12:00	21/01/2022 11:07
24/01/2022	BALIMB	Initial	17/01/2022	24/01/2022 12:00	24/01/2022 12:56
25/01/2022	BALIMB	Initial	18/01/2022	25/01/2022 12:00	25/01/2022 11:21
26/01/2022	BALIMB	Initial	19/01/2022	26/01/2022 12:00	26/01/2022 11:01
27/01/2022	BALIMB	Initial	20/01/2022	27/01/2022 12:00	27/01/2022 11:01
28/01/2022	BALIMB	Initial	21/01/2022	28/01/2022 12:00	28/01/2022 08:09
28/01/2022	BALIMB	Initial	22/01/2022	28/01/2022 12:00	28/01/2022 08:19
28/01/2022	BALIMB	Initial	23/01/2022	28/01/2022 12:00	28/01/2022 11:18
31/01/2022	BALIMB	Initial	24/01/2022	31/01/2022 12:00	31/01/2022 10:59
01/02/2022	BALIMB	Initial	25/01/2022	01/02/2022 12:00	01/02/2022 11:04
02/02/2022	BALIMB	Initial	26/01/2022	02/02/2022 12:00	02/02/2022 11:03
03/02/2022	BALIMB	Initial	27/01/2022	03/02/2022 12:00	03/02/2022 11:02
04/02/2022	BALIMB	Initial	28/01/2022	04/02/2022 12:00	03/02/2022 16:17
04/02/2022	BALIMB	Initial	29/01/2022	04/02/2022 12:00	04/02/2022 07:50
04/02/2022	BALIMB	Initial	30/01/2022	04/02/2022 12:00	04/02/2022 11:20
07/02/2022	BALIMB	Initial	31/01/2022	07/02/2022 12:00	07/02/2022 11:04

Table 24 – Initial Settlement Publication times

12 Appendix D: List of Queries by Type

Date Sent	Due Date	Query Ref No.	Charge Component
17/01/2022	28/02/2022	6937	CIMB
31/01/2022	25/02/2022	7044	CIMB
24/01/2022	21/02/2022	6995	CPREMIUM
24/01/2022	21/02/2022	6992	CPREMIUM
21/01/2022	18/02/2022	6982	ССР
20/01/2022	17/02/2022	6978	CIMB
19/01/2022	16/02/2022	6967	CUNIMB
18/01/2022	15/02/2022	6951	CIMB
18/01/2022	14/02/2022	6948	CUNIMB
06/01/2022	03/02/2022	6858	CFC
06/01/2022	03/02/2022	6857	CFC
04/01/2022	01/02/2022	6823	CFC
04/01/2022	01/02/2022	6821	CFC

Table 25 - Upheld Queries

Date Sent	Due Date	Query Ref No.	Charge Component
28/01/2022	25/02/2022	7040	CFC
25/01/2022	21/02/2022	7000	CFC
17/01/2022	14/02/2022	6936	CIMB

Table 26 – Queries Not Upheld

Date Sent	Due Date	Query Ref No.	Charge Component				
31/01/2022	28/02/2022	7054	ССР				
Table 27 – Queries Rejected							